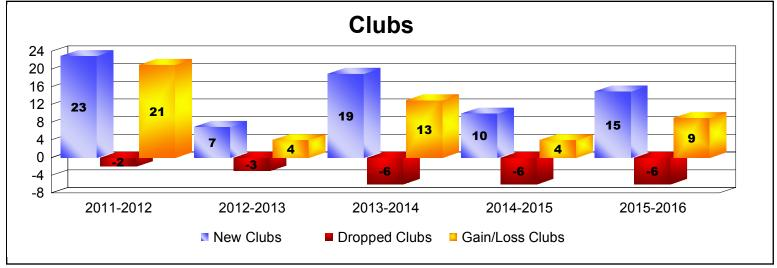
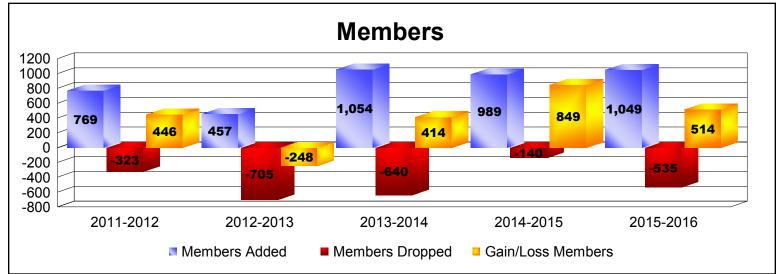
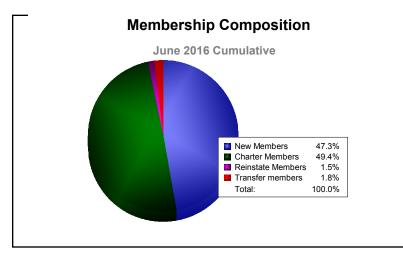
District 387

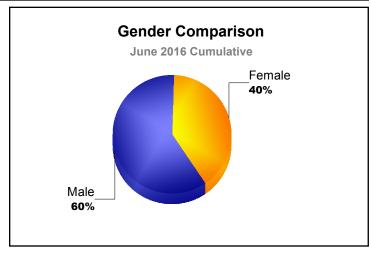
As of June 2016 Cumulative

Year	New Clubs	Dropped Clubs	Gain/ Loss Clubs	New Members	Charter Members	Reinstate Members	Transfer Members	Total Member Added	Total Members Dropped	Gain/ Loss Members
2011-2012	23	-2	21	161	566	38	4	769	-323	446
2012-2013	7	-3	4	265	174	14	4	457	-705	-248
2013-2014	19	-6	13	426	556	38	34	1054	-640	414
2014-2015	10	-6	4	554	377	44	14	989	-140	849
2015-2016	15	-6	9	496	518	16	19	1049	-535	514
Average	15	-5	10	380	438	30	15	864	-469	395









MBR0065 Page 1 of 1 9/15/2016 10:44:44AM